

# King Pawn Puzzles

200 Easy Chess Opening Checkmates

By Tim Sawyer

#### **King Pawn Puzzles: 200 Easy Opening Checkmates**

#### Copyright © 2017 by Sawyer Publications

All rights reserved. No part of this book may be reproduced in any form without permission in writing from the author. Reviewers may quote brief passages in reviews.

#### **Disclaimer and FTC Notice**

No part of this publication may be reproduced or transmitted in any form or by any means, mechanical or electronic, including photocopying or recording, or by any information storage and retrieval system, or transmitted by email without permission in writing from the publisher.

While all attempts have been made to verify the information provided in this publication, neither the author nor the publisher assumes any responsibility for errors, omissions, or contrary interpretations of the subject matter herein.

This book is for entertainment purposes only. The views expressed are those of the author alone, and should not be taken as expert instruction or commands. The reader is responsible for his or her own actions.

Adherence to all applicable laws and regulations, including international, federal, state, and local governing professional licensing, business practices, advertising, and all other aspects of doing business in the US, Canada, or any other jurisdiction is the sole responsibility of the purchaser or reader.

Neither the author nor the publisher assumes any responsibility or liability whatsoever on the behalf of the purchaser or reader of these materials. Any perceived slight of any individual or organization is purely unintentional.

# **Table of Contents**

**How to Solve Puzzles** 

White Mates in 1

**White Mates in 2** 

**Black Mates in 1** 

**Black Mates in 2** 

Before you go

#### **How to Solve Puzzles**

These 200 puzzles teach you the most important chess skill. You find checkmates to win quickly in the opening. This book focuses on King Pawn Open Games 1.e4 e5. You have 50 mates in one and 50 mates in two with each color.

I gives you a wide variety of common mates that go way beyond the simple Qxf7 mate. There are 3 levels of skill:

First, you learn what checkmates can occur in the opening. Second, you learn to solve them all correctly.

Third, you learn them so well that you cannot miss them.

Champions practice the basics. Basketball players shoot foul shots every day. Golf pros putt for dough. Comedians rehearse one line jokes over and over. Officers practice at gun ranges. These checkmates are your target practice.


Your opponent's king cannot move when it is your move. He is stuck on one square for the moment. All you have to do is check the king immediately so that he cannot escape.

How are the puzzles easy? Because every move is a check. Even the mates in two begin with a check. How are they puzzles? Because there is more than one possible check.

Puzzles 1 to 100 are all White to move. White starts at the bottom of those diagrams. Puzzles 101 to 200 are all Black to move. Black starts at the bottom of those diagrams. Repeated practice makes you a winner. Go forth and win!


# White Mates in 1

Diagram 1




# Solution 1 - 1.Qxf7 mate

## Diagram 2




# Solution 2 - 1.Qxg7 mate

## Diagram 3



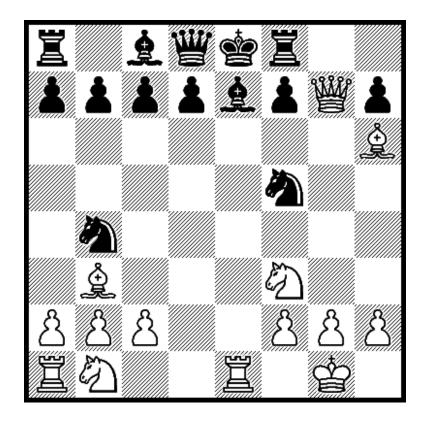
# Solution 3 - 1.Qf5 mate

## Diagram 4




#### Solution 4 – Qd5 mate

## Diagram 5




#### Solution 5 - 1.Qxf8 mate

## Diagram 6




# Solution 6 - 1.Rd8 mate (Or 1.Qd8 mate)

#### Diagram 7




#### Solution 7 - 1.Bf6 mate

## Diagram 8




#### Solution 8 – 1.Qxh8 mate

## Diagram 9




# Solution 9 - 1.Qf5 mate

## Diagram 10




#### Solution 10 – 1.Qe8 mate

Diagram 11




#### Solution 11 – 1.Qe6 mate

Diagram 12




#### Solution 12 – 1.Ng6 mate

Diagram 13




# Solution 13 – 1. Qg8 mate

Diagram 14




#### Solution 14 - 1.Nd6 mate

Diagram 15




#### Solution 15 – 1.Qg4 mate

Diagram 16




#### Solution 16 – 1.Nf6 mate

Diagram 17




# Solution 17 – 1. Qd6 mate

Diagram 18




#### Solution 18 – 1.Bxd6 mate

Diagram 19




#### Solution 19 - 1.e6 mate

#### Diagram 20




#### Solution 20 - 1.Nd6 mate

Diagram 21




#### Solution 21 – 1.Nxh8 mate

Diagram 22




#### Solution 22 – 1.Qd8 mate

Diagram 23




#### Solution 23 – 1.Nf5 mate

Diagram 24




#### Solution 24 – 1. Nh7 mate

#### Diagram 25




#### Solution 25 – 1.Qf8 mate

#### Diagram 26




#### Solution 26 – 1.Qf7 mate

Diagram 27




# Solution 27 – 1.Ne7 mate (Or 1.Nf6 mate)

#### Diagram 28




#### Solution 28 – 1.Qh5 mate

#### Diagram 29




### Solution 29 – 1.Qxh8 mate

# Diagram 30




### Solution 30 - 1.Qxf7 mate

Diagram 31




#### Solution 31 - 1.Nf6 mate

Diagram 32




### Solution 32 – 1.Bg5 mate

### Diagram 33




#### Solution 33 – 1. Rh5 mate

Diagram 34



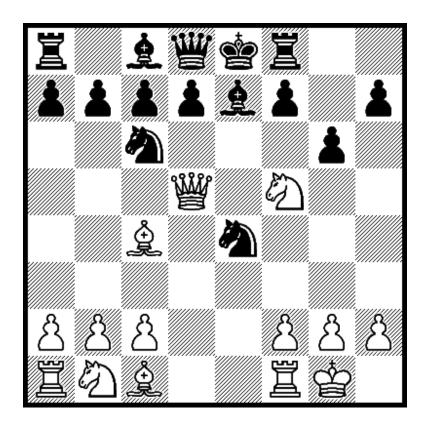
### Solution 34 – 1.Qxh7 mate

Diagram 35




### Solution 35 – 1.Qc8 mate

# Diagram 36




### Solution 36 – 1.Ng7 mate

Diagram 37




#### Solution 37 - 1.f7 mate

# Diagram 38




# Solution 38 – 1.Qg8 mate

# Diagram 39




### Solution 39 - 1.Qxf7 mate

### Diagram 40




# Solution 40 – 1.Qxg6 mate

Diagram 41




#### Solution 41 – 1.Nxf7 mate

Diagram 42




### Solution 42 - 1. Qf6 mate

Diagram 43




# Solution 43 – 1.Qxd4 mate

Diagram 44




#### Solution 44 - 1. Nc3 mate

Diagram 45




#### Solution 45 – 1.Nxc7 mate

Diagram 46




### Solution 46 – 1.Qb5 mate

Diagram 47




### Solution 47 – 1.Qe8 mate

Diagram 48




# Solution 48 – 1. Qxg7 mate

Diagram 49



# Solution 49 – 1.Bg5 mate


# Diagram 50



#### Solution 50 – 1.Nxc6 mate


# White Mates in 2

Diagram 51




#### Solution 51 - 1.Nf6 + Kf8 2.Bh6 mate

Diagram 52




### Solution 52 - 1.Qxf7 + Kd8 2.Qxf8 mate

Diagram 53




#### Solution 53 - 1.Bxf7 + Ke7 2.Nd5 mate

Diagram 54




# Solution 54 - 1.Nf6 + Kg7 (or 1...Kh8) 2.Qxh7 mate

Diagram 55




### Solution 55 - 1.Bg6 + Rf7 2.Qxf7 mate

Diagram 56




### Solution 56 - 1.Qg4 + Kh8 2.Qg7 mate

Diagram 57




# Solution 57 – 1.Bh6+ Nxh6 2.Qxh6 mate (Or 1.Qh6+ Nxh6 2.Bxh6 mate)

Diagram 58



### Solution 58 - 1.Qh5 + Ke7 (or 1...Kf8) 2.Qf7 mate

Diagram 59



### Solution 59 - 1. Qg8+ Rxg8 2.Nf7 mate

### Diagram 60






Diagram 61




#### Solution 61 - 1.Qe8 + Nxe8 (or 1...Rxe8) 2.Nf7 mate

### Diagram 62




# $Solution~62-1.Ne5+~Kg7~2.Rf7~mate\\ (Or~1...Ke8~2.Qh5~mate.~Or~1...Ke6~2.Qg4~mate)$

#### Diagram 63




# Solution 63 – 1.Qf6+ Kg8 2.Qf7 mate

Diagram 64




# Solution 64 - 1.Nxf7 + Kd7 2.Qxg4 mate

Diagram 65




#### Solution 65 – 1.Ne6+ Bxe6 2.Bh6 mate

# Diagram 66




#### Solution 66 – 1.hxg5+ Kg7 2.Qf7 mate (Or 1.Bxg5+ Qxg5 2.Qxg5 mate)

Diagram 67




# Solution 67 – 1. Qxf7+ Rxf7 2.Re8 mate (Or 1...Kh8 2.Qxf8 mate)

#### Diagram 68




# Solution 68 – 1. Bg6+ Kf8 2.Qxh8 mate

Diagram 69




# Solution 69 – 1.Qf7+ Rxf7 2.exf7 mate

Diagram 70




#### Solution 70 - 1.Rh7 + Nxh7 (or 1...Kxh7) 2.Qg7 mate

Diagram 71




# Solution 71 - 1. Qh8+ Ke7 2.Rxe6 mate

Diagram 72




#### Solution 72 - 1. Qd6+ Re7 2.Qxe7 mate

Diagram 73




# Solution 73 – 1.Bg7+ Bxg7 (or 1...Kg8 2.Nh6 mate) 2.Qxg7 mate. Or 1.Bxf8 Rxf8 (or 1...Bxf5) 2.Qg7 mate

Diagram 74




# Solution 74 - 1.Qg5 + Kh8 2.Qf6 mate

Diagram 75




# Solution 75 – 1.Qxh8+ Bf8 2.Qxf8 mate (Or 1...Ke7 2.Nf5 mate)

# Diagram 76




#### Solution 76 - 1.Ng6 + fxg6 (or 1...any move) 2.Re8 mate (or 2.Qe8 mate)

# Diagram 77




# Solution 77 - 1. Qh7+ Kf8 2.Qh8 mate

Diagram 78




# Solution 78 - 1.Qg6 + Kf8 (or 1...Ke7) 2.Qf7 mate

Diagram 79




#### Solution 79 – 1.Nb8+ Kd6 2.Bf4 mate

# Diagram 80




# Solution 80 - 1.Qxe6 + Kf8 2.Qf7 mate

Diagram 81



# Solution 81 – 1.Bh6+ Kf6 2.Qg5 mate


Diagram 82



White to move and mate in 2.


# Solution 82 - 1.Rxg7 + Kxg7 2.Qh7 mate

Diagram 83




#### Solution 83 – 1.Qd8+ Bd8 2.cxd8=Q mate (or 2.cxd8=R mate)

Diagram 84




# Solution 84 - 1.Qxa7 + Kc8 2.Qa8 mate

Diagram 85




# Solution 85 – 1.Qe6+ Rd7 2.e8=Q mate (or 2.exf8=Q mate) (Or 1...Kb8 2.exd8=Q mate or 2.exd8=R mate)

Diagram 86




# Solution 86 - 1.Bg5 + Kf5 2.g4 mate

Diagram 87




#### Solution 87 – 1.Bh7+ Kh8 2.Rxf8 mate

Diagram 88




# Solution 88 - 1.Qf3 + Kxg6 2.Qf7 mate (or 2.Qf5 mate)

Diagram 89




#### Solution 89 – 1.Bxc5+ Ke6 2.Nd4 mate

# Diagram 90




# Solution 90 - 1. Qh7+ Kf8 2.Qf7 mate

Diagram 91




#### Solution 91 - 1.Rd1 + Bxd1 2.Qd7 mate

Diagram 92




#### Solution 92 – 1.Bf4+ Kxe4 2.Nd2 mate (or 2.f3 mate)

Diagram 93



#### Solution 93 – 1.Qxe6+ Kd8 2.Qe8 mate

Diagram 94



# Solution 94 - 1.Qxg6 + Bg7 2.Qxg7 mate

Diagram 95



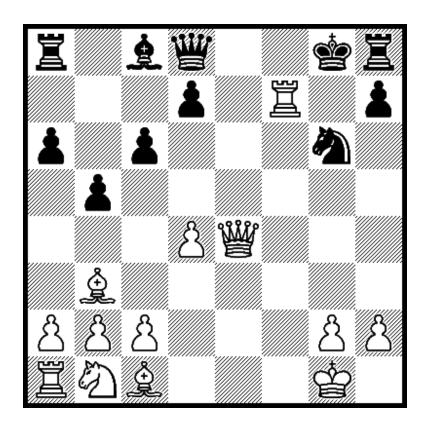


Diagram 96




# Solution 96 - 1.Ne7 + Kh8 2.Bxg7 mate

Diagram 97




#### Solution 97 – 1.Rxd7+ Kf8 2.Bh6 mate

Diagram 98




# Solution 98 – 1.Qc6+ Qd7 (Or 1...Ke7 2.Bg5 mate) 2.Qxd7 mate Diagram 99



#### Solution 99 - 1.Qxh7 + Kxh7 2.Rh5 mate

# Diagram 100




White to move and mate in 2.

Solution 100 – 1. Bxf7+ Kxf7 2.Qe6 mate


## **Black Mates in 1**

Diagram 101




## Solution 101 - 1...Qxf4 mate

## Diagram 102




## Solution 102 - 1...Qxf2 mate

## Diagram 103




#### Solution 103 - 1...Qf1 mate

Diagram 104




#### Solution 104 - 1...Nf2 mate

## Diagram 105




#### Solution 105 - 1...Nd4 mate

## Diagram 106




## Solution 106 - 1...Qxe4 mate

## Diagram 107




## Solution 107 – 1...Bg4 mate

## Diagram 108




## Solution 108 - 1...Qxg2 mate

## Diagram 109




## Solution 109 – 1...f2 mate

Diagram 110




## Solution 110 – 1...Qe3 mate

Diagram 111




#### Solution 111 - 1...Ne5 mate

Diagram 112




## Solution 112 – 1...Qg4 mate

Diagram 113




## Solution 113 – 1...Qf2 mate

Diagram 114




## Solution 114 - 1...Qhe2 mate

Diagram 115




#### Solution 115 – 1...c6 mate

Diagram 116




#### Solution 116 - 1...Bb4 mate

Diagram 117




## Solution 117 - 1...Qxg3 mate

Diagram 118




#### Solution 118 - 1...Nf3 mate

Diagram 119




# Solution 119 - 1...d5 mate (Or 1...d6 mate)

## Diagram 120




#### Solution 120 - 1...Bh4 mate

Diagram 121




## Solution 121 – 1...Qh1 mate

## Diagram 122




## Solution 122 – 1...Qh4 mate

Diagram 123




#### Solution 123 - 1...Nf3 mate

Diagram 124




#### Solution 124 - 1...Nf2 mate

## Diagram 125




## Solution 125 – 1...Qf2 mate

## Diagram 126




#### Solution 126 - 1...Bf5 mate

## Diagram 127




#### Solution 127 - 1...Nd5 mate

## Diagram 128




## Solution 128 – 1...Qh3 mate

## Diagram 129




#### Solution 129 - 1...Rd1 mate

Diagram 130




#### Solution 130 - 1...Rh1 mate

## Diagram 131




#### Solution 131 - 1...Re1 mate

## Diagram 132




## Solution 132 – 1...Qh1 mate

## Diagram 133




## Solution 133 – 1...Qh1 mate

Diagram 134




## Solution 134 - 1...hxg6 mate

Diagram 135




#### Solution 135 - 1...d5 mate

Diagram 136




#### Solution 136 – 1...Qe2 mate

#### Diagram 137




#### Solution 137 – 1...Qe5 mate

#### Diagram 138




#### Solution 138 - 1...Nf3 mate

### Diagram 139




#### Solution 139 – 1...Qf3 mate

Diagram 140




#### Solution 140 - 1...Be7 mate

Diagram 141




#### Solution 141 - 1...Nf2 mate

Diagram 142




#### Solution 142 – 1...Qf1 mate

Diagram 143




#### Solution 143 – 1...Qh2 mate

Diagram 144




#### Solution 144 – 1...Qh3 mate

Diagram 145




#### Solution 145 - 1...Bh3 mate

Diagram 146




#### Solution 146 – 1...Qh1 mate

Diagram 147




# Solution 147 – 1...Qf2 mate

Diagram 148




#### Solution 148 - 1...Rh5 mate

Diagram 149



#### Solution 149 - 1...Qxh3 mate


#### Diagram 150



Solution 150 – 1...Ng3 mate


# **Black Mates in 2**

Diagram 151




#### Solution 151 - 1...Bxf2 + 2.Ke2 Nd4 mate

Diagram 152




#### Solution 152 - 1...Qxf1 + 2.Bxf1 Nf3 mate

Diagram 153




#### Solution 153 – 1...Bd2+ 2.Kd1 (or 2.Kf1) Re1 mate

Diagram 154




#### Solution 154 - 1...Qf2 + 2.Kh3 d5 mate

Diagram 155




#### Solution 155 - 1...Qg5 + 2.Kh1 Qg2 mate

Diagram 156




#### Solution 156 – 1...Qh4+ 2.g3 Qxg3 mate

Diagram 157




#### Solution 157 – 1...Qxe4+ 2.Kf2 gxh1=N mate

Diagram 158



#### Solution 158 - 1...Qxf3 + 2.Kxf3 Nh4 mate

Diagram 159



#### Solution 159 - 1...Qf3 + 2.gxf3 Bh3 mate

#### Diagram 160






Diagram 161




#### Solution 161 - 1...Qf3 + 2.Kd4 Nc6 mate

Diagram 162




# Solution 162 – 1...c2+ 2.axb4 Qd1 mate (Or 2.Bd2 Qxd2 mate. Or 2.Ke2 Qd3 mate)

#### Diagram 163




#### Solution 163 - 1...Nf3 + 2.Bxf3 Qxf1 mate

Diagram 164




#### Solution 164 - 1...Nxf3 + 2.Kd1 Qe1 mate

Diagram 165




# Solution 165 - 1...Ng3 + 2.fxg3 (or 2.hxg3) Qe1 mate

Diagram 166




#### Solution 166 - 1...Qxa1 + 2.Qd1 Qxd1 mate

Diagram 167




# Solution 167 – 1...Qg3+ 2.Kh1 Qh2 mate

Diagram 168




#### Solution 168 - 1...Qg3 + 2.Kh1 Qxh3 mate

Diagram 169




#### Solution 169 - 1...Qg1 + 2.Rxg1 Nf2 mate

Diagram 170




## Solution 170 – 1....Nh1+ 2.Ke2 Qe4 mate (Or 2.Rf2 Qxf2 mate)

## Diagram 171




## Solution 171 - 1...Qf2 + 2.Kxe4 Qf4 mate

Diagram 172




## Solution 172 – 1...Bxc4+ 2.Qxc4 Qd1 mate (Or 2.Qd3 Qxd3 mate or 2...Bxd3 mate)

Diagram 173




## Solution 173 - 1...Ba6 + 2.c4 Bxc4 mate

Diagram 174




## Solution 174 – 1...Ne3+ 2.Kh1 (or 2.Kh2) Qg2 mate

Diagram 175




## Solution 175 - 1...Rh1 + 2.Kxh1 Qxf1 mate

Diagram 176




## Solution 176 - 1...Nd5 + 2.Kb3 Qb4 mate

Diagram 177




## Solution 177 – 1...Qh4+ 2.Kg1 Qh2 mate

Diagram 178




## Solution 178 – 1...Rh1+ 2.Kxh1 Qh2 mate

Diagram 179




## Solution 179 - 1...Rh1 + 2.Kxh1 Qxf1 mate

## Diagram 180




## Solution 180 - 1...Qxf2 + 2.Kd1 Bg4 mate

Diagram 181



## Solution 181 - 1...Qxg2 + 2.Qxg2 Ne2 mate


Diagram 182



Black to move and mate in 2.


## Solution 182 - 1...Qxe4+ 2.Qe2 Qxe2 mate

## Diagram 183




## Solution 183 – 1...c5+ 2.Kd5 Nf6 mate

Diagram 184




## Solution 184 - 1...Qe1 + 2.Qf1 Qxf1 mate

## Diagram 185




## Solution 185 - 1...Qg3 + 2.Kh1 (or 2.Kg1) Qxg2 mate

Diagram 186




## Solution 186 – 1...Qe1+ 2.Kf4 Qxf2 mate (Or 2.Kd3 Qe2 mate)

## Diagram 187



## Solution 187 - 1...Nxd1 + 2.Kh1 Rf1 mate

## Diagram 188



## Solution 188 – 1...Qg5+ 2.Qxg5 Re1 mate

Diagram 189






Diagram 190




## Solution 190 – 1...Qxf2+ 2.Rxf2 Re1 mate (Or 2.Kh1 Qxf1 mate)

Diagram 191




## Solution 191 - 1...Rg3 + 2.Nhf3 (or 2.any move) Ng4 mate

Diagram 192




## Solution 192 - 1...Bh2 + 2.Kh1 Rxf1 mate

## Diagram 193




## Solution 193 - 1...Qh2 + 2.Kf1 Qxf2 mate

Diagram 194




# Solution 194 – 1...Qc1+ 2.Bxc1 Re1 mate (Or 2.Qd1 Qxd1 mate)

## Diagram 195




## Solution 195 - 1...Bxf3 + 2.Kxf3 (or 2.Kh3) Qf1 mate

## Diagram 196




## Solution 196 - 1...Qxh4+ 2.Qh3 Qxh3 mate

Diagram 197




## Solution 197 - 1...Nxe3 + 2.Rxe3 Qf2 mate

## Diagram 198




## Solution 198 – 1...Bg1+ 2.Kh1 Ng3 mate

## Diagram 199



## Solution 199 - 1...Nf3 + 2.Kh1 Qxh2 mate

## Diagram 200



Black to move and mate in 2.

Solution 200 - 1...Qxf2 + 2.Bg2 mate

## Before you go

#### If you like this, please leave a review.

## Tim Sawyer chess books

King Pawn Puzzles: 200 Easy Opening Checkmates
Sicilian Defence Puzzles: 200 Easy Opening Checkmates
French & Caro Puzzles: 200 Easy Opening Checkmates
Queen Pawn Puzzles: 200 Easy Opening Checkmates
Indian Defence Puzzles: 200 Easy Opening Checkmates
Flank Opening Puzzles: 200 Easy Opening Checkmates

French 3.Be3 Playbook: 200 Opening Positions for White Philidor 2.Nf3 Playbook: 200 Opening Positions for White Italian 2.Bc4 Playbook: 200 Positions Bishop Opening White Kings Gambit Playbook: 200 Opening Positions for White Caro-Kann Playbook: 200 Opening Positions for Black Slav Defence Playbook: 200 Opening Positions for Black Queens Gambit Playbook: 200 Opening Positions for White Alekhine 1...Nf6 Playbook: 200 Opening Positions for Black Dutch Stonewall Playbook: 200 Opening Positions for Black Bird Stonewall Playbook: 200 Opening Positions for White Petroff 2...Nf6 Playbook: 200 Opening Positions for Black Four Knights Playbook: 200 Opening Positions for White London 2.Bf4 Playbook: 200 Opening Positions for White

**London 2.Bf4 Tactics: 200 Winning Opening Positions** 

Main Line 1.e4 Playbook: 200 Opening Positions for White Main Line 1.d4 Playbook: 200 Opening Positions for White Main Line 1...e5 Playbook: 200 Opening Positions for Black Main Line 1...c5 Playbook: 200 Opening Positions for Black

King Pawn 1.e4 e5 – Second Edition
French Defence 1.e4 e6 – Second Edition
Sicilian Defence 1.e4 c5 – Second Edition
Caro-Kann: 1.e4 c6 – Second Edition
Alekhine & Pirc 1.e4 – Second Edition
Chess Games 1.e4 Series: 5 Books in 1 (First Editions)

Chess Cames Ite i Seriesi & Books in I (I not Edited

Queen Pawn 1.d4 d5 - Second Edition

**Indian Defences 1.d4 Nf6 – Second Edition** 

Bird & Dutch 1.f4 & 1...f5 - Second Edition

**Rare First Moves - Second Edition** 

Queen's Knight 1.Nc3 & 1...Nc6 - Second Edition

Chess Games 1.d4 Series: 5 Books in 1 (First Editions)

**Blackmar-Diemer Games 1: Accepted** 

**Blackmar-Diemer Games 2: Declined** 

**Blackmar-Diemer Theory 3: Accepted** 

**Blackmar-Diemer Theory 4: Declined** 

Blackmar-Diemer Series: Books 1-4 (4 books in 1)

**Blackmar-Diemer Puzzles: 200 Easy Positions** 

**Blackmar-Diemer Games 5: Gambit Accepted and Declined** 

**Blackmar-Diemer Playbook 6: 200 Opening Positions White** 

Blackmar-Diemer Playbook 7: 200 Opening Positions White

Blackmar-Diemer Series II: 4 Gambit Books (4 books in 1)

Adventures in Chess: 2018 Edition (147 games)

**Chess Training Repertoire 3: 150 Openings** 

amazon.com/author/timsawyer